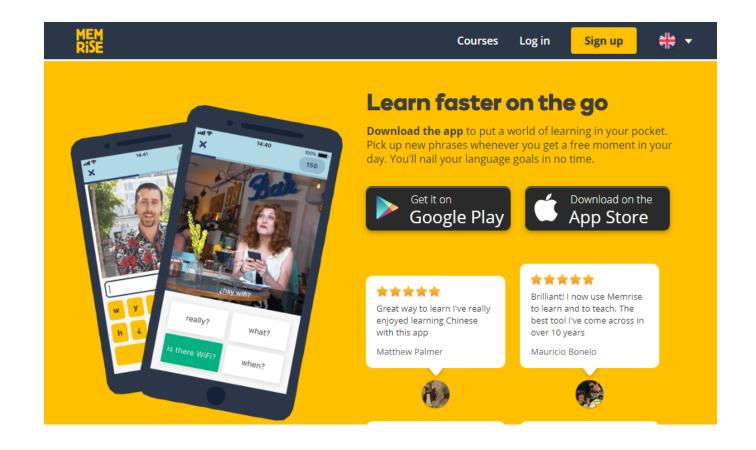
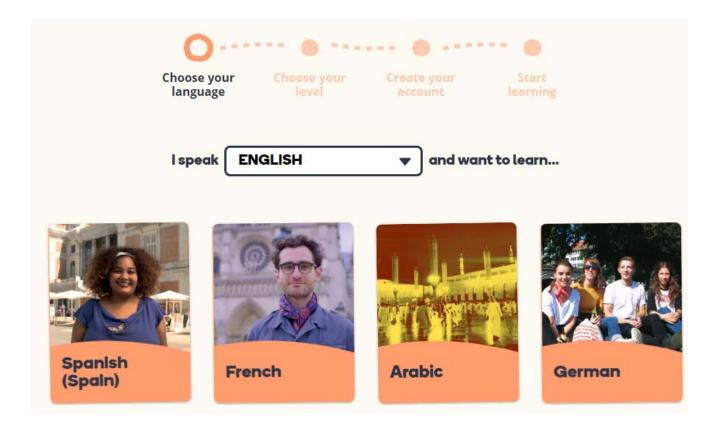


Memrise\* Quick Start Guide
(\*Formally known Decks)

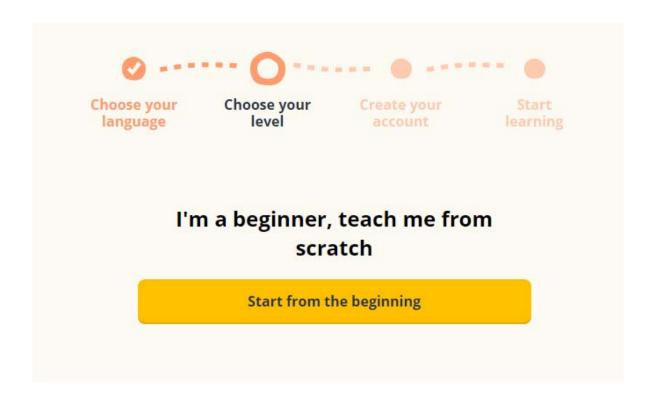
For year 9 and 10 students.



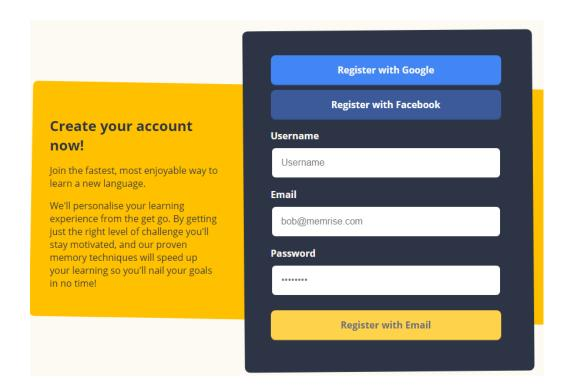
Go to www.memrise.com and click 'Sign Up'.



Choose the language that your child studies at school i.e. French or Spanish.



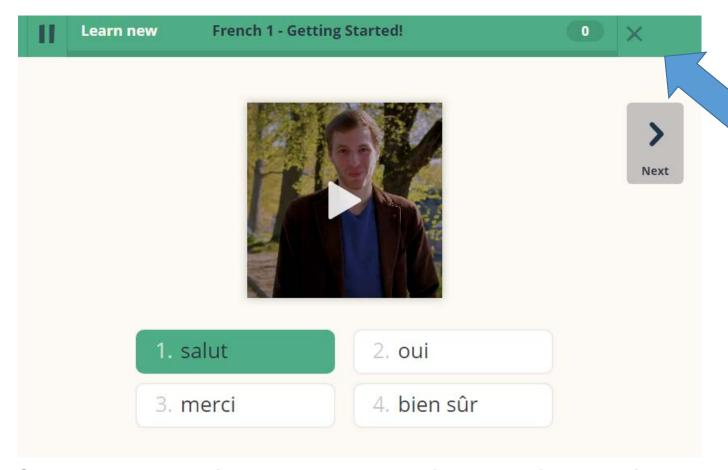
Click 'Start from the beginning'. It does not matter what level you are at this point.



Create your account.

Ensure you use an email address you have access to. You will need this in case you have to reset your password at a later date.

Your username also needs to be recognisable to your learning consultant.



Complete or quit the learning session by using the X at the top right hand corner.

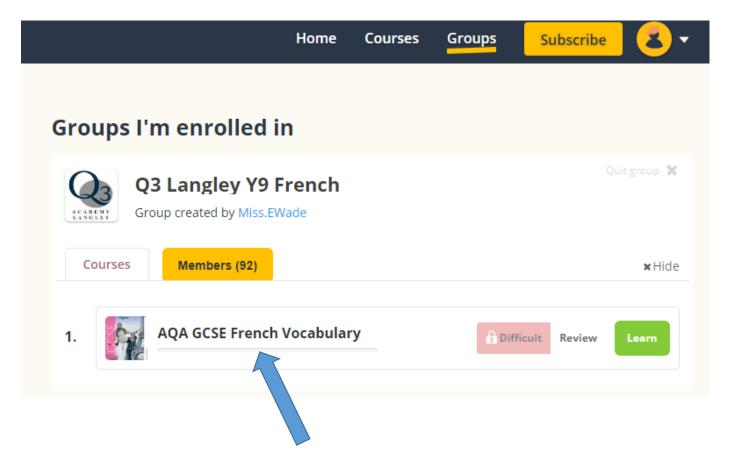
Join the appropriate group by typing in/copying and pasting the following links into the URL bar:

- Year 9 French: <a href="https://memrise.com/group/373546/">https://memrise.com/group/373546/</a>
- Year 9 Spanish: <a href="https://memrise.com/group/373717/">https://memrise.com/group/373717/</a>
- Year 10 French: <a href="https://memrise.com/group/373716/">https://memrise.com/group/373716/</a>

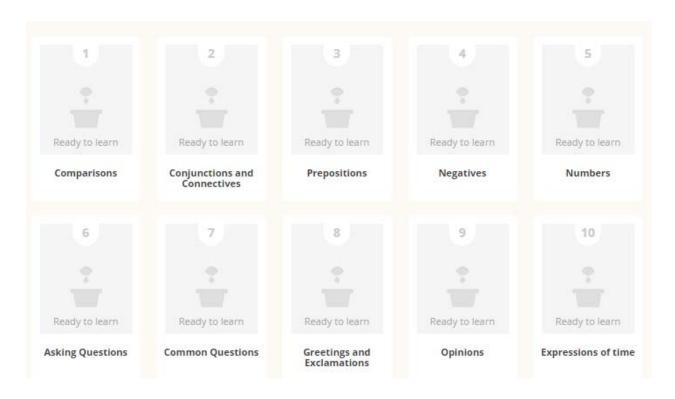
You will be redirected and shown the message below.

You have been successfully added to Q3 Langley Y10 French.

×

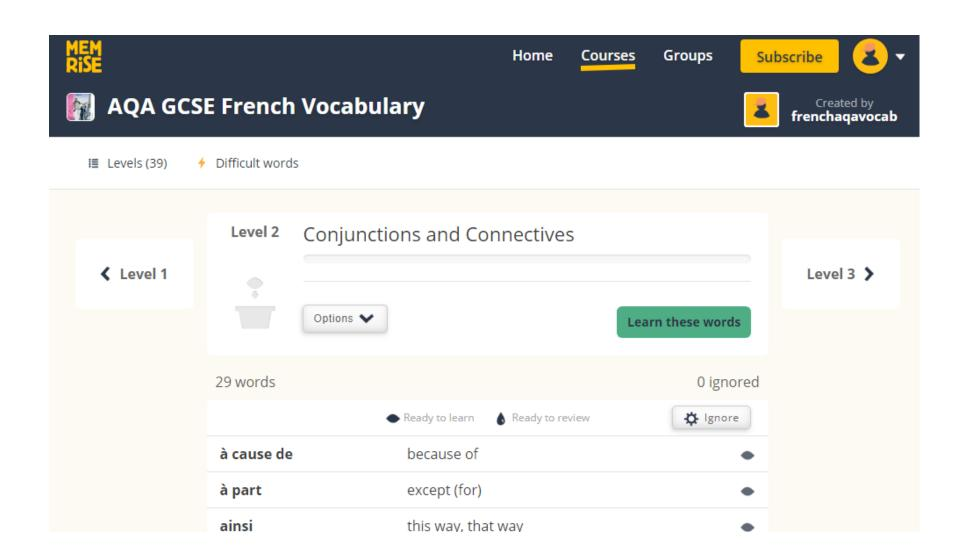


Click on 'AQA GCSE French/Spanish Vocabulary'

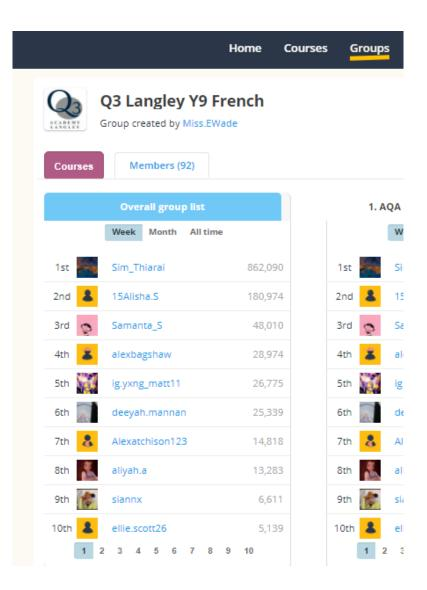


Select the level you would like to learn.

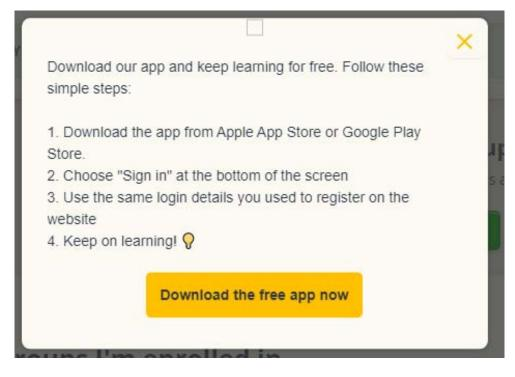
This might be based on your current cycle, a previous cycle, or something you haven't learnt yet at school.



Click on 'Learn these words'



Go back to the 'Groups' page and click on 'Members' to see how many points you have compared to your classmates.



Don't forget you can download the app too, so you can take your learning anywhere!